### Junior Infants Week 10

### **Monday**

**Letter Formation** Choose any page in the handwriting workbook and complete.

### Written activities / Worksheets.

• Circle the correct word (Worksheet below).

#### Sounds

• Listen to some of the Jolly Phonics songs. They are all on this website: https://vimeo.com/106231366

### **Tuesday**

### **Maths**

- Page 116 and 117 in Planet Maths Workbook.
- Count forwards and backwards.

### **Tricky Words**

• Practice all Tricky words that are in word bag. The list is below should you need them. If your child is very confident at all of the Tricky Words, you may add in more if you wish.

Read: https://www.speld-sa.org.au/images/iPadPDF/an\_ants\_nest.pdf

### Wednesday

**Letter Formation** Choose any page in the handwriting workbook and complete.

## Written activities / Worksheets.

• Colour the correct picture (Worksheet below).

### **Sounds**

• Listen to some of the Jolly Phonics songs. They are all on this website: <a href="https://vimeo.com/106231366">https://vimeo.com/106231366</a>

### **Thursday**

# **Maths**

- Page 118 and 119 in Planet Maths Workbook.
- Say the days of the week and months of the year.

**Nursery Rhymes:** Revise any rhymes your child knows.

### **Friday**

**Read.** Click on the link to bring you to the book <a href="https://www.speld-sa.org.au/images/iPadPDF/ants\_at\_camp.pdf">https://www.speld-sa.org.au/images/iPadPDF/ants\_at\_camp.pdf</a>

**Letter Formation** Choose any page in the handwriting workbook and complete.

**Worksheet** – write the correct word (attached below).

**Read.** If you would like your child to do some more reading, the Oxford Owl website is very good and has lovely colourful books that are free to view. There is also the option of listening to the story being read before your child attempts to read it. I have set up an account for the class, so you will need the password to access it. Details are below.

# **Oxford Owl Reading**

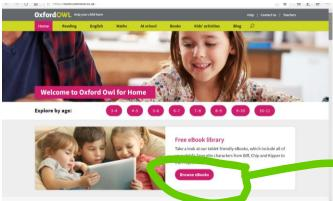
Click on this link: <a href="https://www.oxfordowl.co.uk/?login=true">https://www.oxfordowl.co.uk/?login=true</a>

Press My Class Login at the top.

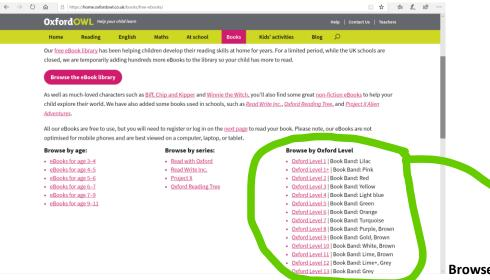
Enter details My Class Name: **ballindagginjuniors** My Class Password: **2020** 



Choose parents section.



Browse e-Books.



**Browse by Oxford Level.** 

Oxford Level 2 might be a good starting point. See how it goes.

Scroll down, click on the book and press 'Read e-Book' to open it.

When the book opens, there is the option also to listen to it being read to you.

# Circle the correct word.



The cat is in a van fan.



The man fell in a web well.



The song is too lord loud.



Val had fish and chops chips.



Zack met the king and queen quail.



I put the seed in the sail soil.

Colour the correct picture.

Kim had a pet bee.





It sat on a rock.





Sam had a pet goat.





It had a red coat.



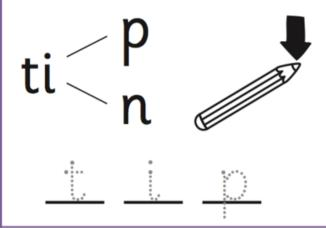


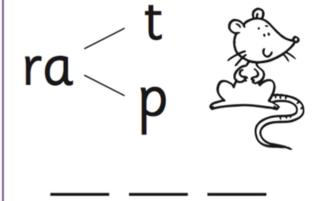
It sat in the sun and had a nap.

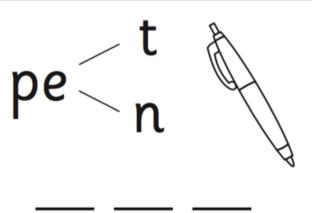


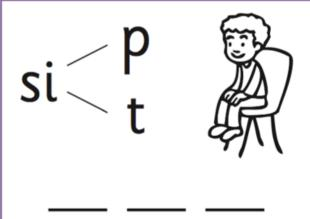


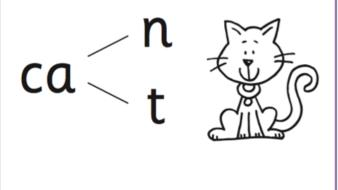
Write the correct word.

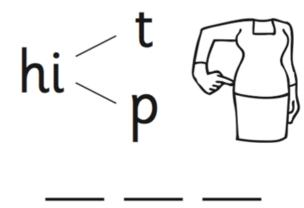


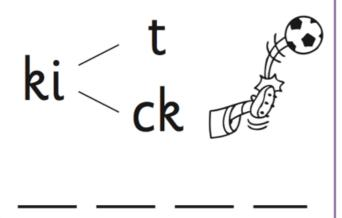


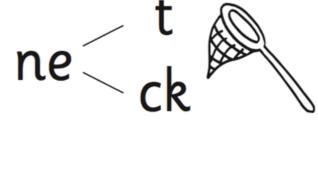












i. I	13. you	25. one
the	14. your	26. by
he	15. come	27. only
. she	16. some	28. old
i. me	17. said	29. like
. we	18. here	30, have
be	19. there	31. live
was	20. they	32. give
to	21. 90	33. little
do	22. no	34. down.
. are	23. 50	35. what
2. all	24. my	36. when