All digital resources are also available on the following padlet.

https://padlet.com/onimmo1/yq72kxvzo2sw3ykn

It might be easier to have each link here on the document but if you would just like to pick and choose subjects/areas of interest, the padlet might suit your needs more.

Maths

Mangahigh

Counting Activities:

- > 1st Class: counting in 2s, 3s, 5s,10s (forwards and backwards)
- > 2nd Class: counting in 6s to 60, and 7s to 70 (forwards and backwards) colour squares in 100 square, and use it to help you as you count

Planet Maths

1st Class > Monday: Pg 151

Tuesday: 19 151

> Tuesday: Pg 152 (A)

> Wednesday: Pg 152 (B+C)

Thursday: Pg. 153Friday: Pg. 154

2nd Class

Monday: Pg 79

> Tuesday: Pg 80

> Wednesday: Pg 150

Thursday: Pg 151Friday: Pg. 152

Games:

> Time: https://www.doorwayonline.org.uk/timeandmoney/abouttime/

> Money:

- https://www.doorwayonline.org.uk/activities/cashing-in/cashing-in.html
- https://www.doorwayonline.org.uk/timeandmoney/tillwemeet/
- https://www.doorwayonline.org.uk/timeandmoney/supermarket/

> Counting

• **Splat** https://www.primarygames.co.uk/pg2/splat/splatsq100.html

Extension Activity (Optional): Create your own shop using your toys/clothes/food. Choose a price for different items by making price labels and ask people to buy items from your shop. Figure out the total cost of their shopping using the price labels, and calculate how much change you have to give them using subtraction.

Folens Resources:

1st Class: https://www.folens.ie/books-and-programmes/primary/planet-maths/digital-resources/1st

2nd Class: https://www.folens.ie/books-and-programmes/primary/planet-maths/digital-resources/2nd

English:

Word Study

Monday

- Come up with some -au words before seeing wordstudy with some fun activities. (Find -au words in the house, draw -au words, act out -au words and get someone else to guess)
- Word study

1st (1-9) and 2nd Class (1-15)

Red spellings are aimed at 2nd class but 1st class can try them too if they wish

fault	Vault	August
Autumn	Author	cause
pause	Because	launch
astronaut	Haunted	laundry
cauliflower	Automatic	restauraunt

> See how many words you know on Monday. Read each word aloud and put it into a story/sentence/song orally.

Tuesday:

- > Wordsearch
 - Make a Wordsearch with your words

Wednesday::

- > Scrabble
 - Make the word with your scrabble pieces
 - Make the word, ask somebody to jumble it or take some letters away and you have to spot the mistake
 - Race somebody else in your family to make the word

Thursday:

- > Bingo
 - Write out your words on a Bingo sheet (choose the words you find most challenging)
 - Play Bingo by marking off your words as they are called out

Friday:

Take out your word list pretest sheet with the list of words you wrote out on Monday. Cover/fold it over just like we do on school. Ask adult or older brother/sister to call out your words.

Reading/Stories:

> Relax and listen to a story https://stories.audible.com/discovery

Poetry:

> Acrostic poem: Make an acrostic poem with the word Wexford.

Phonemic and phonological awareness:

https://www.teachyourmonstertoread.com/about-the-game/what-doeseach-game-cover

Reading Comprehension:

- > Read poem every day (try to become more fluent each day)
- Answer questions, using full sentences (this can be completed orally if unable to print) - Answer 1 question a day

Diary Entry

Write a few sentences in your diary each day, outlining what you did and how you are feeling etc. This will be a lovely memoir to have in years to come.

Gaeilge:

Comhrá: With Puppets and vocabulary sheet

• Drámaíocht - Réamhaisnéis na hAimsire (The Weather Forecast) Watch these links to get an idea of what is involved.

https://www.youtube.com/watch?v=QAnLG6_at0o https://www.youtube.com/watch?v=suEOWKELous https://www.youtube.com/watch?v=7nWybb-X6Q8

- I will include some vocabulary at the end of this document. The
 vocabulary I sent the first week will also be of great benefit for this
 activity. I will resend it on Aladdin. I encourage the kids to try and write
 the script using the provided phrases and video. The boys and girls can
 work on this over the next two weeks. It's a lovely interactive way to
 engage with Irish and have fun!
- Irish online stories/games. https://www.seideansi.ie/#

SESE (Geography)

- Continue with planting diary. Take care of your plants, write what you did each day. Include your observations and reflections.
- My Place in the world activity follow up. This week, we will focus on the section 'My County.'
 - > I will attach an activity below (I will also include a link for this on Aladdin which may be more legible)
 - Complete the exercise using 'kiddle kids encylopedia.' https://kids.kiddle.co/County_Wexford
 - > I will included a few additional activities (optional) based on Co.
 Wexford which the kids may also enjoy. (These will be on Aladdin)

SESE (History)

- This week, you're going to focus on the features of your chosen dinosaur.
 Include a photo or try to draw it. Label the different parts of your dinosaur.
- I have left the fact files on each dinosaur attached below as they may be helpful to gather information if you have limited internet access
- An example of some things you might want to research are....
 - > What the dinosaur looks like (head, neck tail etc.)
 - > Weight
 - > Height
 - > How it walks (on four legs)
- Present your information in whatever way you wish. (written on coloured paper, in a copy, typed etc.)
- This is a great website which the kids mind find helpful!
 https://www.sciencekids.co.nz/sciencefacts/dinosaurs.html

SESE (Science):

Science experiment (in resources at end of document)

Music:

- Revise "Amhrán na gcupán" and "Faoi na soilse"
- New song: An t-Ádh nocht Get lucky
- https://songsinirish.com/an-tadh-nocht-lyrics/
- Tin-whistle song: Granny Grey

Art:

Dinosaur Crafts

- https://www.youtube.com/watch?v=3XZdXfbEuWk
- https://www.thecrafttrain.com/12-paper-plate-dinosaur-crafts-for-kids/

PE

Go Noodle:

https://family.gonoodle.com/

10@10:

https://rtejr.rte.ie/10at10/

PE with the Body Coach:

https://www.thebodycoach.com/blog/pe-with-joe-1254.html

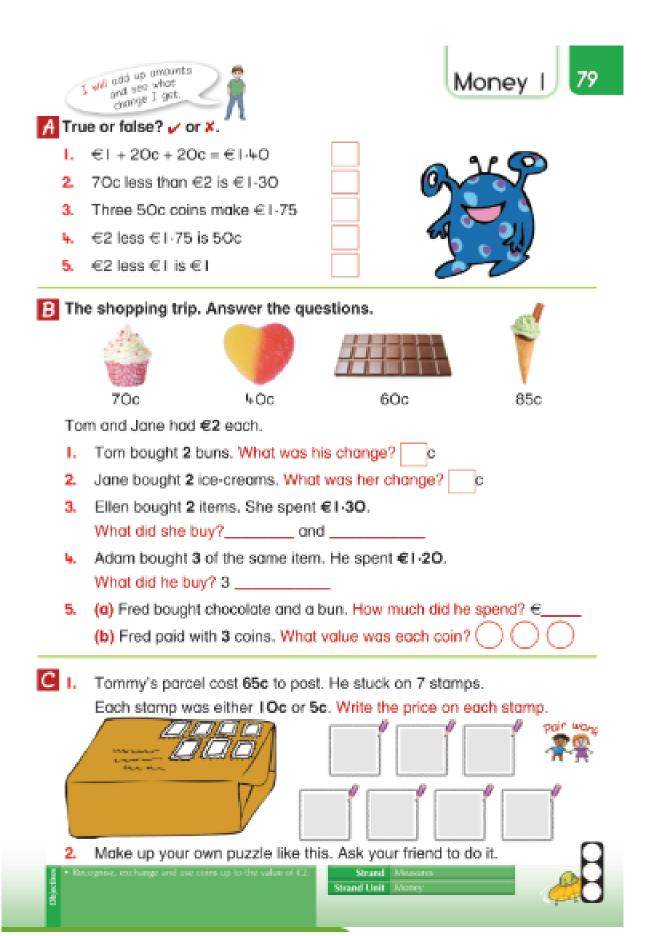
RTE: Engage with activities on RTE school channel

Please note:


These are just suggestions and do not have to be completed. Encourage your child to keep reading and just complete daily tasks (setting table, making bed etc.) independently.

Reminder that all digital resources which we have used to date are available on https://padlet.com/onimmo1/yq72kxvzo2sw3ykn. This may be easier to follow and access.

If you are unsure about anything or would like any guidance, please don't hesitate to contact me (msnimmoballindaggin@gmail.com). Even if the kids want to email me themselves, I would love to hear from them.







- €1 + 50c + 10c + 2c =
- 2. €1 + 20c + 10c + 5c =
- 50c + 20c + 50c + 2c + 5c =
- 4. 20c + 20c + 20c + 20c + 10c + 5c + 5c =
- 5. 20c + 50c + 20c + 20c + 10c =



[3] I. (a) Take 5 coins. Put them in a row using these clues.


- The total of the first 3 coins is €1-30.
- The total of the last 3 coins is €1.55.
- The last coin is half the value of the first coin.



(b) What is the total of the coins? €

(a) Take 6 coins. Put them in a row using these clues.

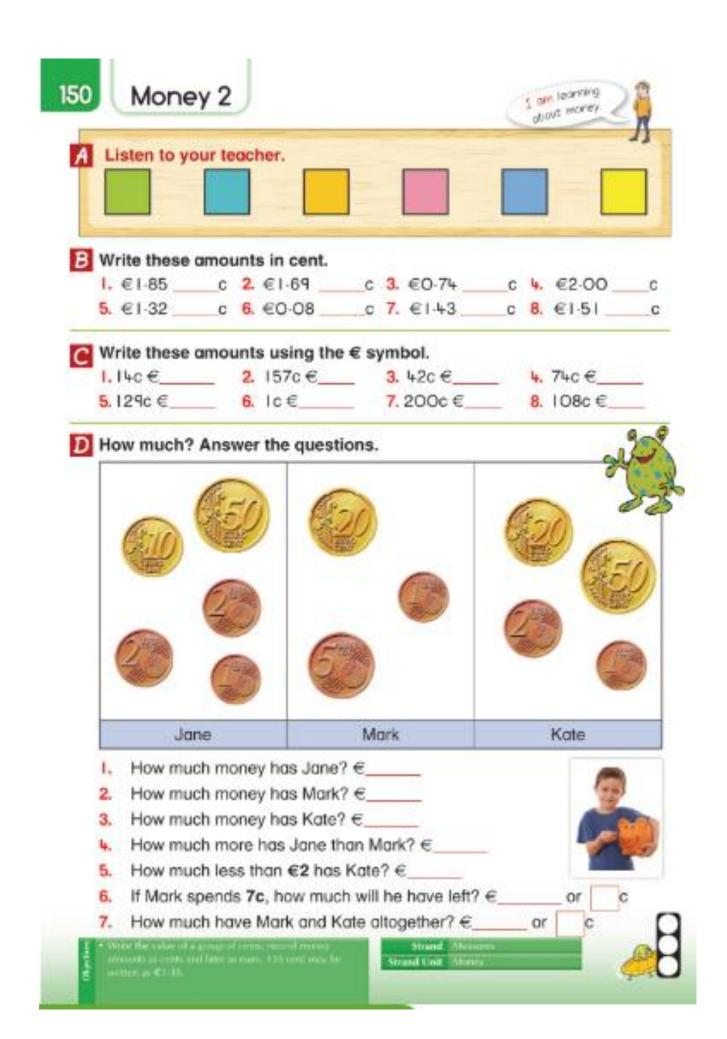
- Between the two 50c coins there are 3 coins.
- Between the two 20c coins there are 2 coins.
- Between the two IOc coins there is I coin.

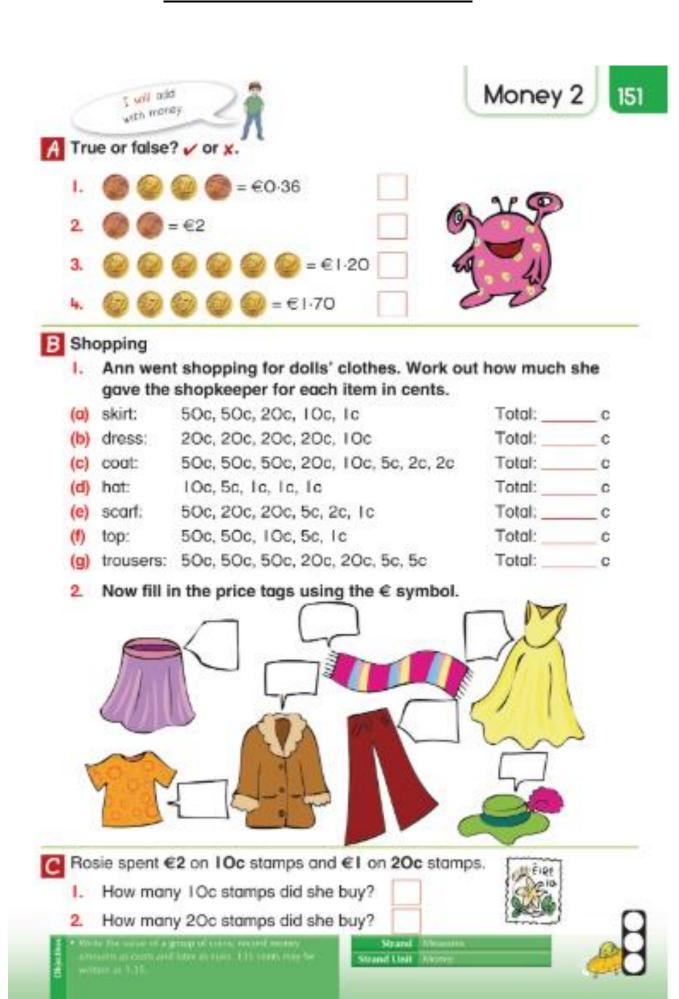


(b) What is the total value of the coins? €

Fill in the change you would get from €2.







Write each amount in cent. C	152	Money 2
Look at the purses and answer the questions below. Dean Substitute of the purses and answer the questions below. Dean Substitute of the purses are and answer the questions below. Dean Substitute of the purses are and answer the questions below. Dean Substitute of the purses and answer the questions below. Dean Substitute of the purses and answer the questions of the purses of the purse	A Wri	//
Beth Jack	1. €1	c 2. c 3. c 4. c 5. c 6. c 1.06 €1.63 €1.80 €2.00 €1.47 €1.52
Beth Jack	E Loc	ok at the purses and answer the questions below.
I. How much money has each child? Jean € Beth € Jack € Sue € Jim € Tom € 2. How much more has Sue than Jean? € 4. How much more does Jean need to have €1-50? € 5. How much more does Beth need to have €2? € Write the answers to these questions in cent and using the € symbol. I. Sarah bought 2 partions of chips at 94c each. (a) How much did she spend? c or € 2. John had €1-12. He wanted to buy a milkshake for 74c and ice-cream for 47c. (a) Did he have enough money? (b) How much more money did he need? c or €		40
I. How much money has each child? Jean € Beth € Jack € Sue € Jim € Tom € 2. How much more has Sue than Jean? € 4. How much more does Jean need to have €1-50? € 5. How much more does Beth need to have €2? € Write the answers to these questions in cent and using the € symbol. I. Sarah bought 2 portions of chips at 94c each. (a) How much did she spend? c or € (b) How much change had she from €2? or € 2. John had €1-12. He wanted to buy a milkshake for 74c and ice-cream for 47c. (a) Did he have enough money? (b) How much more money did he need? c or €	8	Jean Beth
Jean € Jim € Tom € 2. How much more has Sue than Jean? € 3. How much more does Jean need to have €1-50? € 4. How much more than 50c has Tom? € 6. How much more does Beth need to have €2? € Write the answers to these questions in cent and using the € symbol. 1. Sarah bought 2 portions of chips at 94c each. (a) How much did she spend? c or € (b) How much change had she from €2? or € 2. John had €1-12. He wanted to buy a milkshake for 74c and ice-cream for 47c. (a) Did he have enough money? (b) How much more money did he need? c or €	8	
Jean € Jim € Tom € 2. How much more has Sue than Jean? € 3. How much more does Jean need to have €1-50? € 4. How much more than 50c has Tom? € 6. How much more does Beth need to have €2? € Write the answers to these questions in cent and using the € symbol. 1. Sarah bought 2 portions of chips at 94c each. (a) How much did she spend? c or € (b) How much change had she from €2? or € 2. John had €1-12. He wanted to buy a milkshake for 74c and ice-cream for 47c. (a) Did he have enough money? (b) How much more money did he need? c or €	1.	How much money has each child?
Sue € Jim € Tom € 2. How much more has Sue than Jean? € 3. How much have Jean, Jim and Jack altogether? € 4. How much more does Jean need to have €1.50? € 5. How much more does Beth need to have €2? € 6. How much more does Beth need to have €2? € C Write the answers to these questions in cent and using the € symbol. 1. Sarah bought 2 portions of chips at ¶ € each. (a) How much did she spend?		
 3. How much have Jean, Jim and Jack altogether? € 4. How much more does Jean need to have €1-50? € 5. How much more than 50c has Tom? € 6. How much more does Beth need to have €2? € Write the answers to these questions in cent and using the € symbol. 1. Sarah bought 2 portions of chips at 94c each. (a) How much did she spend? c or € (b) How much change had she from €2? or € 2. John had €1-12. He wanted to buy a milkshake for 74c and ice-cream for 47c. (a) Did he have enough money? (b) How much more money did he need? c or € 		
 How much more does Jean need to have €1.50? €	2.	How much more has Sue than Jean? €
 5. How much more than 50c has Tom? € 6. How much more does Beth need to have €2? € Write the answers to these questions in cent and using the € symbol. 1. Sarah bought 2 portions of chips at ¶ €c each. (a) How much did she spend? c or € (b) How much change had she from €2? or € 2. John had €1-12. He wanted to buy a milkshake for 74c and ice-cream for \$7c. (a) Did he have enough money? (b) How much more money did he need? c or € 	3.	How much have Jean, Jim and Jack altogether? €
 6. How much more does Beth need to have €2? € Write the answers to these questions in cent and using the € symbol. 1. Sarah bought 2 portions of chips at ¶\$\delta\$c each. (a) How much did she spend?	4.	How much more does Jean need to have €1-50? €
Write the answers to these questions in cent and using the € symbol. I. Sarah bought 2 portions of chips at ¶4c each. (a) How much did she spend? c or € (b) How much change had she from €2? or € 2. John had €1-12. He wanted to buy a milkshake for 74c and ice-cream for 47c. (a) Did he have enough money? (b) How much more money did he need? c or €	5.	How much more than 50c has Tom? €
 Sarah bought 2 portions of chips at 94c each. How much did she spend? c or €	6.	How much more does Beth need to have €2? €
 Sarah bought 2 portions of chips at 94c each. How much did she spend? c or €	Wri	ite the answers to these questions in cent and using the € symbol.
 (a) How much did she spend? c or €	L 1.	[- T.
 (b) How much change had she from €2? or €	(a)	AUUNDE
and ice-cream for 47c . (a) Did he have enough money? (b) How much more money did he need? c or €	2.0	
(b) How much more money did he need? c or €	2.	
L = Wide the value of a group of cores, record merce. Strand. Obstaces	(a)	Did he have enough money?
White the calon of a proup of corns, record mores. Strand Absonces.	(b)	How much more money did he need? c or €
	I = Wi	ex the calon of a group of corne, record money Strand Absonces

*Below are some useful phrases which will help when writing your script

Use the vocabulary I sent out the first week to say a bit about yourself (your name, age, class, family, favourite foods etc.)

These videos will help the kids get an idea. If you like, as nice art activity, you could create your own background or if you have a map of Ireland, you could hang it on the wall and stand in front of it. Make your own little weather symbols with paper/card and be creative. You could stick them onto the map or even hold them up as your speak.

https://www.youtube.com/watch?v=QAnLG6_at0o

https://www.youtube.com/watch?v=suE0WKELous

https://www.youtube.com/watch?v=7nWybb-X6Q8

Fáilte go dtí Réamhaisnéis na hAimsire - Welcome to the weather forecast

Inné, bhí sé..... - Yesterday, it was..... (Example: Inné bhí sé gaofar)

Inniu, tá sé.... - Today it is.... (Example: Inniu, tá sé fuar)

Amárach, beidh sé... Tomorrow, it will be.... (Example: Amárach, beidh sé fliuch)

Dé Céadaoin, beidh sé.... On Wednesday, it will be (Example: Dé Céadaoin, beidh sé te)

Ba mhaith liom hello a rá le mo chairde, mo chlann, mo mhamaí, mo dhaidí, mo dheartháireacha agus mo dheirfiúracha - I would like to say hello to my friends, my family, my mammy, my daddy, my brothers and my sisters

Junk Art

by Lill Pluta

I feel so smart when I make art from things I'd throw away.

Look there! I've made three floating fish out of an old foam tray.

A coffee can becomes a drum dressed up with string and yarn.

I find the box that held my juice.

Now it's a bright red barn!

My paper scraps are in a bin

I know I'll find a use.

I fold and cut and paint and glue.

I've made a silly moose!
I feel so smart when I make art

I like to save odd bits of stuff to use another day.

from things I'd throw away.








What is this poem mostly about? 1. a. making a house out of junk b. making a car from old stuff c. making art from junk d. making crafts in school The poet uses a foam tray to make fish. 2. How many fish does she make? In the poem, what happens to the coffee can? 3. In the poem, what is the moose made out of? 4. Give an example of a craft you've made. Tell what it was made from and 5. what it looked like.

e	r	С	i	ч	d	0	ı	С	n	u	b
n	b	h	t	X	r	d	g	0	V	S	a
n	u	r	k	g	0	r	e	y	0	p	n
i	0	е	W	0	f	y	y	0	X	u	n
S	t	t	f	k	X	z	t	f	n	j	m
С	q	s	n	α	е	S	h	s	i	r	i
0	е	n	t	j	W	α	u	k	g	W	0
r	p	i	m	i	h	е	r	j	С	r	i
t	d	e	y	e	n	α	l	S	n	b	t
h	S	1	e	r	e	d	i	S	α	e	S
y	g	n	i	k	i	V	n	е	q	h	u
V	0	n	a	m	r	α	g	h	C	0	l
2		ford	1		Ennis				Sli	aney	200
	Irish	Sea			Go	rey			В	ann	
	Lein: och G		2			clody ling				aside king	

Spectacular Soap

Equipment you will need:



Method:

- Pour some milk into one of the shallow dishes. Ensure that you cover the base of the dish completely. Allow the milk to settle. Do not move on to step two until the milk is still in the dish.
- Using the pipette, add three or four drops of food colouring into the milk. Repeat with each colour.
- 3 Prepare your dish soap by pouring some into the plastic cup. Add a small amount of water and mix.
- Soak the top of your cotton ball in the dish soap. Carefully lift it out, ensuring that it is not dripping too much.
- 5 Place the soaked piece of cotton wool in the center of the milk. Do not move it around, simply place it in the middle of the dish.
- 6 Repeat the experiment in your second dish, using water instead of milk.
- 7 Compare the results.

The Science Behind It

Different liquids react differently when mixed. Milk consists mainly of water. It also contains fat. Some fluids will be repelled by one another, moving away from one another. Others will be attracted to one another and form bonds.

The soap in the cotton ball is designed to break and split fat up, which is why we use it for washing plates. When the soap interacts with the fat in the milk it breaks its bond with the water and appears to push it to the side of the dish. This is because it has broken the surface tension of the water.

Science Experiement

Music resource

Tin-whistle song

WITH LOW D (D,)

6. Granny Grey

B B A A G - D, - B B A A G - D - Granny, Granny Grey can we go out to play? We

B B A A G - D, D, B B A A G - won't go near the water or chase the ducks away.



Length: 2m Height: 1.5m Weight: 20kg

Diet: meat, eggs, seeds,

insects and plants
Fascinating Fact:

This dinosaur had feathers

and a powerful jaw.



Tyrannosaurus rex

Length: 12m Height: 6m

Weight: 7,000kg

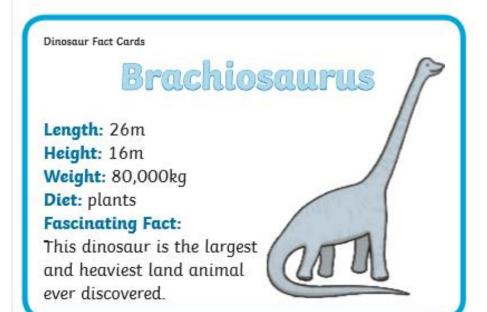
Diet: other dinosaurs,

such as Triceratops

Fascinating Fact:

This fearsome dinosaur could crush the bones of

other dinosaurs.



Dinosaur Fact Cards


Velociraptor

Length: 2m Height: 0.5m Weight: 15kg

Diet: leftover carcasses killed by larger dinosaurs

Fascinating Fact:

Velociraptor's bodies were about the same size as a Christmas turkey.



Apatosaurus

Length: 21m Height: 5m

Weight: 16,000kg

Diet: plants

Fascinating Fact:

Apatosaurus' had long whip-like tails that helped to balance their long necks.

Length: 10m
Height: 3m
Weight: 4,000kg
Diet: plants
Fascinating Fact:
This dinosaur could walk on two legs or on all four legs.

Dinosaur Fact Cards

Stegosaurus

Length: 9m Height: 3m

Weight: 3,000kg

Diet: plants

Fascinating Fact:

Although the Stegosaurus body was large, the size of their brain was only around the size of a dog's.

Dinospur Fact Cards

Triceratops

Length: 9m

Height: 3m

Weight: 12,000kg

Diet: plants

Fascinating Fact:

Triceratops had three nose horns they used for defence.